Report Builder

Lightcast Q2 2022 Data Set

March 2023

Parameters

Select Timeframe: Mar 2021 - Feb 2023

:

| Description | Description |
|-----------------------|---------------------|
| Summary | Occupations |
| Advertised Salary | Job Titles |
| Advertised Wage Trend | Industries |
| Regions | Posting Sources |
| Skills | Skill Subcategories |
| Certifications | Trends |
| Companies | Timeseries |
| | |

City:

Description

Disley, Cheshire East

Minimum Experience Required: Any

Education Level: Any

Keyword Search:

Posting Type: Active Postings

Job Postings Summary

288
Unique Postings
711 Total Postings
Regional Average: 2:1

2:1

Posting Intensity
Regional Average: 32 days

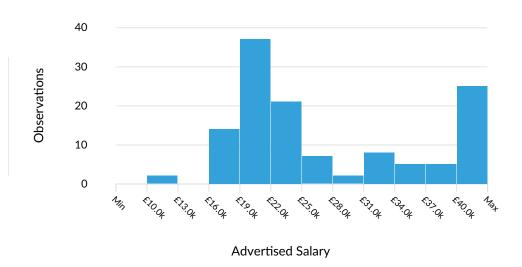
There were **711** total job postings for your selection from March 2021 to February 2023, of which **288** were unique. These numbers give us a Posting Intensity of **2-to-1**, meaning that for every 2 postings there is 1 unique job posting.

This is close to the Posting Intensity for all other occupations and companies in the region (2-to-1), indicating that they are putting average effort toward hiring for this position.

Advertised Salary

There are 126 advertised salary observations (44% of the 288 matching postings).

£22.7k
Median Advertised Salary



Advertised Wage Trend







Top Cities Posting

| City | Total/Unique (Mar 2021 - Feb 2023) | Posting Intensity | Median Posting Duration |
|-----------------------|------------------------------------|-------------------|-------------------------------|
| Disley, Cheshire East | 711 / 288 | 2:1 | 32 days |

Top Local Authorities Posting

| Local Authority | Total/Unique (Mar 2021 - Feb 2023) | Posting Intensity | Median Posting Duration |
|-----------------|------------------------------------|-------------------|-------------------------------|
| Cheshire East | 711 / 288 | 2:1 | 32 days |

Top County/Unitary Authorities Posting

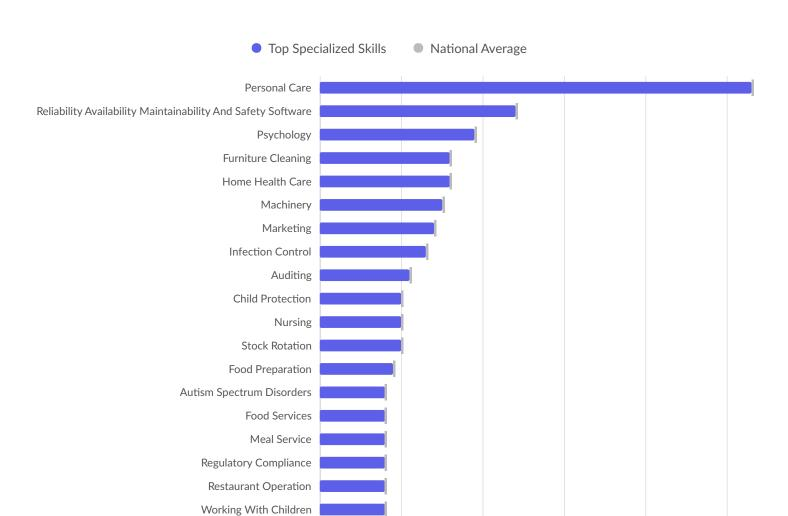
| County/Unitary Authority | Total/Unique (Mar 2021 - Feb 2023) | Posting Intensity | Median Posting Duration |
|--------------------------|------------------------------------|-------------------|-------------------------------|
| Cheshire East | 711 / 288 | 2:1 | 32 days |

Top Gov't Office Regions Posting

| Gov't Office Region | Total/Unique (Mar 2021 - Feb 2023) | Posting Intensity | Median Posting Duration |
|---------------------|------------------------------------|-------------------|-------------------------------|
| North West | 711 / 288 | 2:1 | 32 days |

Top Countries Posting

| Country | Total/Unique (Mar 2021 - Feb 2023) | Posting Intensity | Median Posting Duration |
|---------|------------------------------------|-------------------|-------------------------------|
| England | 711 / 288 | 2:1 | 32 days |



Agile Methodology

0

| Top Specialized Skills | Unique Postings | National Average |
|--|-----------------|------------------|
| Personal Care | 53 | 53 |
| Reliability Availability Maintainability And Safety Software | 24 | 24 |
| Psychology | 19 | 19 |
| Furniture Cleaning | 16 | 16 |
| Home Health Care | 16 | 16 |
| Machinery | 15 | 15 |
| Marketing | 14 | 14 |
| Infection Control | 13 | 13 |
| Auditing | 11 | 11 |
| Child Protection | 10 | 10 |
| Nursing | 10 | 10 |
| Stock Rotation | 10 | 10 |
| Food Preparation | 9 | 9 |
| | | |

10

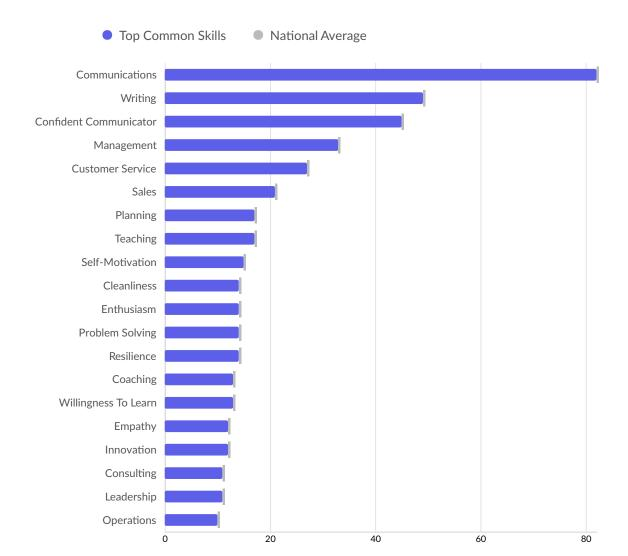
20

30

40

50

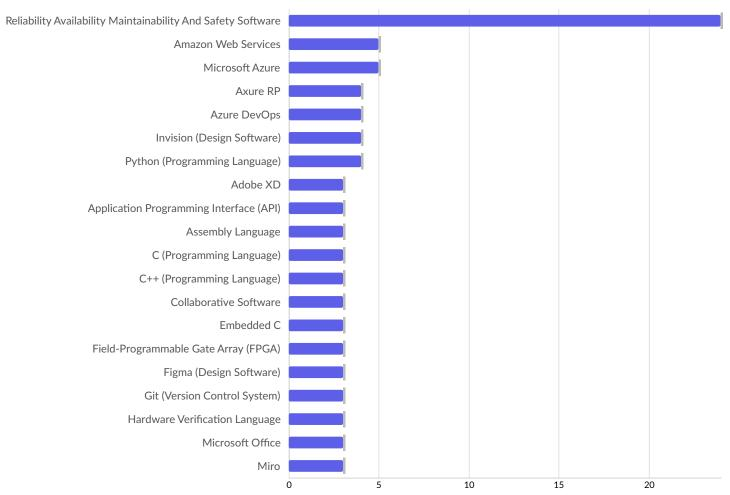
| Autism Spectrum Disorders | 8 | 8 |
|---------------------------|---|---|
| Food Services | 8 | 8 |
| Meal Service | 8 | 8 |
| Regulatory Compliance | 8 | 8 |
| Restaurant Operation | 8 | 8 |
| Working With Children | 8 | 8 |
| Agile Methodology | 7 | 7 |
| | | |



| Top Common Skills | Unique Postings | National Average |
|------------------------|-----------------|------------------|
| Communications | 82 | 82 |
| Writing | 49 | 49 |
| Confident Communicator | 45 | 45 |
| Management | 33 | 33 |
| Customer Service | 27 | 27 |
| Sales | 21 | 21 |
| Planning | 17 | 17 |
| Teaching | 17 | 17 |
| Self-Motivation | 15 | 15 |
| Cleanliness | 14 | 14 |
| Enthusiasm | 14 | 14 |
| Problem Solving | 14 | 14 |
| Resilience | 14 | 14 |
| | | |

| Coaching | 13 | 13 |
|----------------------|----|----|
| Willingness To Learn | 13 | 13 |
| Empathy | 12 | 12 |
| Innovation | 12 | 12 |
| Consulting | 11 | 11 |
| Leadership | 11 | 11 |
| Operations | 10 | 10 |





| Top Software Skills | Unique Postings | National Average |
|--|-----------------|------------------|
| Reliability Availability Maintainability And Safety Software | 24 | 24 |
| Amazon Web Services | 5 | 5 |
| Microsoft Azure | 5 | 5 |
| Axure RP | 4 | 4 |
| Azure DevOps | 4 | 4 |
| Invision (Design Software) | 4 | 4 |
| Python (Programming Language) | 4 | 4 |
| Adobe XD | 3 | 3 |
| Application Programming Interface (API) | 3 | 3 |
| Assembly Language | 3 | 3 |
| C (Programming Language) | 3 | 3 |
| C++ (Programming Language) | 3 | 3 |
| | | |

| Collaborative Software | 3 | 3 |
|--------------------------------------|---|---|
| Embedded C | 3 | 3 |
| Field-Programmable Gate Array (FPGA) | 3 | 3 |
| Figma (Design Software) | 3 | 3 |
| Git (Version Control System) | 3 | 3 |
| Hardware Verification Language | 3 | 3 |
| Microsoft Office | 3 | 3 |
| Miro | 3 | 3 |

Top Certifications

| | Postings with Certification |
|----------------------------------|-----------------------------|
| Certified Safety Professional | 1 |
| Functional Skills Qualification | 3 |
| Microsoft Certified Professional | 1 |
| Registered Nurse (RN) | 20 |
| Security Clearance | 1 |

Top Companies Posting

| Maria Mallaband Care Group 393/104 4:1 36 days National Trust 28/22 1:1 17 days Kedleston Group 32/12 3:1 37 days PA Consulting 23/11 2:1 18 days Premium 15/10 2:1 36 days Health Your Way Ci.c. 21/7 3:1 36 days Ets Consulting Ltd 7/6 1:1 36 days Ets Consulting Ltd 7/6 2:1 60 days Rams Head Corp 9/6 2:1 60 days FIS 8/5 2:1 60 days Advanced Resource Managers 4/4 1:1 19 days Mitchells & Butlers 6/4 2:1 58 days NHS 4/4 1:1 7/a Premium Country Pubs 5/4 1:1 1/a Boeing 7/3 2:1 4 days KPJ Group Limited 7/3 2:1 47 days KPJ Group Limited 7/3 2:1 47 days | Company | Total/Unique (Mar 2021 - Feb 2023) | Posting Intensity | Median Posting Duration |
|---|-------------------------------|------------------------------------|-------------------|-------------------------------|
| Red leston Group 32/12 3:1 37 days PA Consulting 23/11 2:1 n/a Premium 15/10 2:1 18 days Health Your Way C.i.c. 21/7 3:1 36 days Ets Consulting Ltd 7/6 1:1 32 days Rams Head Corp 9/6 2:1 11 days Co-operative Group 5/5 1:1 60 days FIS 8/5 2:1 60 days Advanced Resource Managers 4/4 1:1 19 days Mitchells & Butlers 6/4 2:1 58 days NHS 4/4 1:1 7/3 Premium Country Pubs 5/4 1:1 n/a Blue Grass Purple Cow Limited 7/3 2:1 37 days Countrywide Plc 3/3 1:1 4 days KPJ Group Limited 7/3 2:1 47 days Major Healthcare 8/3 3:1 56 days Pioneer Selection 17/3 6:1 n/a Bridgfords 2/2 1:1 30 days Primark | Maria Mallaband Care Group | 393 / 104 | 4:1 | 36 days |
| PA Consulting 23/11 2:1 Na Premium 15/10 2:1 18 days Health Your Way Ci.c. 21/7 3:1 36 days Ets Consulting Ltd 7/6 1:1 32 days Rams Head Corp 9/6 2:1 11 days Co-operative Group 5/5 1:1 60 days FIS 8/5 2:1 60 days Advanced Resource Managers 4/4 1:1 19 days Mitchells & Butlers 6/4 2:1 58 days NHS 4/4 1:1 7/3 2:1 7/4 NHS 4/4 1:1 7/4 7/4 1/2 </td <td>National Trust</td> <td>28 / 22</td> <td>1:1</td> <td>17 days</td> | National Trust | 28 / 22 | 1:1 | 17 days |
| Premium 15/10 2:1 18 days Health Your Way C.i.c. 21/7 3:1 36 days Ets Consulting Ltd 7/6 1:1 32 days Rams Head Corp 9/6 2:1 11 days Co-operative Group 5/5 1:1 60 days FIS 8/5 2:1 60 days Advanced Resource Managers 4/4 1:1 19 days Mitchells & Butlers 6/4 2:1 58 days NHS 4/4 1:1 29 days Premium Country Pubs 5/4 1:1 n/a Blue Grass Purple Cow Limited 7/3 2:1 n/a Boeing 7/3 2:1 37 days Countrywide Plc 3/3 1:1 4 days KPJ Group Limited 7/3 2:1 47 days Major Healthcare 8/3 3:1 56 days Pioneer Selection 17/3 6:1 n/a Bridgfords 2/2 1:1 30 days Prim | Kedleston Group | 32 / 12 | 3:1 | 37 days |
| Health Your Way C.I.c. 21/7 3:1 36 days Ets Consulting Ltd 7/6 1:1 32 days Rams Head Corp 9/6 2:1 11 days Co-operative Group 5/5 1:1 60 days FIS 8/5 2:1 60 days Advanced Resource Managers 4/4 1:1 19 days Mitchells & Butlers 6/4 2:1 58 days NHS 4/4 1:1 29 days Premium Country Pubs 5/4 1:1 n/a Blue Grass Purple Cow Limited 7/3 2:1 37 days Countrywide Plc 3/3 1:1 4 days KPJ Group Limited 7/3 2:1 47 days Major Healthcare 8/3 3:1 56 days Pioneer Selection 17/3 6:1 16 days Dystlegh Grange 2/2 1:1 30 days Primark 4/2 2:1 7/3 Primark 4/2 2:1 7/3 | P.A Consulting | 23 / 11 | 2:1 | n/a |
| Ets Consulting Ltd 7 / 6 1:1 32 days Rams Head Corp 9 / 6 2:1 11 days Co-operative Group 5 / 5 1:1 60 days FIS 8 / 5 2:1 60 days Advanced Resource Managers 4 / 4 1:1 19 days Mitchells & Butlers 6 / 4 2:1 58 days NHS 4 / 4 1:1 29 days Premium Country Pubs 5 / 4 1:1 n/a Blue Grass Purple Cow Limited 7 / 3 2:1 37 days Countrywide Plc 3 / 3 1:1 4 days KPJ Group Limited 7 / 3 2:1 47 days Major Healthcare 8 / 3 3:1 56 days Pioneer Selection 17 / 3 6:1 16 days Bridgfords 2 / 2 1:1 30 days Primark 4 / 2 2:1 16 days Primark 4 / 2 2:1 7 / 3 Primark 4 / 2 2:1 7 / 3 Primark 4 / 2 2:1 7 / 3 Primark< | Premium | 15 / 10 | 2:1 | 18 days |
| Rams Head Corp 9 / 6 2:1 11 days Co-operative Group 5 / 5 1:1 60 days FIS 8 / 5 2:1 60 days Advanced Resource Managers 4 / 4 1:1 19 days Mitchells & Butlers 6 / 4 2:1 58 days NHS 4 / 4 1:1 29 days Premium Country Pubs 5 / 4 1:1 n/a Blue Grass Purple Cow Limited 7 / 3 2:1 37 days Countrywide Plc 3 / 3 1:1 4 days KPJ Group Limited 7 / 3 2:1 47 days Major Healthcare 8 / 3 3:1 56 days Pioneer Selection 17 / 3 6:1 n/a Bridgfords 2 / 2 1:1 30 days Primark 4 / 2 2:1 30 days Primark 4 / 2 2:1 7 / 3 Prospero Teaching 2 / 2 1:1 9 days Teacheractive 2 / 2 1:1 35 days | Health Your Way C.i.c. | 21 / 7 | 3:1 | 36 days |
| Co-operative Group 5 / 5 1:1 60 days FIS 8 / 5 2:1 60 days Advanced Resource Managers 4 / 4 1:1 19 days Mitchells & Butlers 6 / 4 2:1 58 days NHS 4 / 4 1:1 29 days Premium Country Pubs 5 / 4 1:1 n/a Blue Grass Purple Cow Limited 7 / 3 2:1 37 days Countrywide Plc 3 / 3 1:1 4 days KPJ Group Limited 7 / 3 2:1 47 days Major Healthcare 8 / 3 3:1 56 days Prioneer Selection 17 / 3 6:1 16 days Dystlegh Grange 2 / 2 1:1 30 days Primark 4 / 2 2:1 30 days Teacheractive 2 / 2 1:1 9 days | Ets Consulting Ltd | 7/6 | 1:1 | 32 days |
| FIS 8 / 5 2 : 1 60 days Advanced Resource Managers 4 / 4 1 : 1 19 days Mitchells & Butlers 6 / 4 2 : 1 58 days NHS 4 / 4 1 : 1 29 days Premium Country Pubs 5 / 4 1 : 1 n/a Blue Grass Purple Cow Limited 7 / 3 2 : 1 37 days Countrywide Plc 3 / 3 1 : 1 4 days KPJ Group Limited 7 / 3 2 : 1 47 days Major Healthcare 8 / 3 3 : 1 56 days Pioneer Selection 17 / 3 6 : 1 n/a Bridgfords 2 / 2 1 : 1 30 days Dystlegh Grange 2 / 2 1 : 1 9 days Primark 4 / 2 2 : 1 7 / 3 Prospero Teaching 2 / 2 1 : 1 9 days Teacheractive 2 / 2 1 : 1 35 days | Rams Head Corp | 9 / 6 | 2:1 | 11 days |
| Advanced Resource Managers 4 / 4 1:1 19 days Mitchells & Butlers 6 / 4 2:1 58 days NHS 4 / 4 1:1 29 days Premium Country Pubs 5 / 4 1:1 n/a Blue Grass Purple Cow Limited 7 / 3 2:1 37 days Countrywide Plc 3 / 3 1:1 4 days KPJ Group Limited 7 / 3 2:1 47 days Major Healthcare 8 / 3 3:1 56 days Pioneer Selection 17 / 3 6:1 n/a Bridgfords 2 / 2 1:1 16 days Dystlegh Grange 2 / 2 1:1 30 days Primark 4 / 2 2:1 n/a Prospero Teaching 2 / 2 1:1 9 days Teacheractive 2 / 2 1:1 35 days | Co-operative Group | 5 / 5 | 1:1 | 60 days |
| Mitchells & Butlers 6 / 4 2:1 58 days NHS 4 / 4 1:1 29 days Premium Country Pubs 5 / 4 1:1 n/a Blue Grass Purple Cow Limited 7 / 3 2:1 37 days Boeing 7 / 3 2:1 4 days KPJ Group Limited 7 / 3 2:1 47 days Major Healthcare 8 / 3 3:1 56 days Pioneer Selection 17 / 3 6:1 16 days Bridgfords 2 / 2 1:1 30 days Primark 4 / 2 2:1 n/a Prospero Teaching 2 / 2 1:1 9 days Teacheractive 2 / 2 1:1 35 days | FIS | 8 / 5 | 2:1 | 60 days |
| NHS 4 / 4 1:1 29 days Premium Country Pubs 5 / 4 1:1 n/a Blue Grass Purple Cow Limited 7 / 3 2:1 n/a Boeing 7 / 3 2:1 37 days Countrywide Plc 3 / 3 1:1 4 days KPJ Group Limited 7 / 3 2:1 47 days Major Healthcare 8 / 3 3:1 56 days Pioneer Selection 17 / 3 6:1 n/a Bridgfords 2 / 2 1:1 30 days Dystlegh Grange 2 / 2 1:1 30 days Primark 4 / 2 2:1 n/a Prospero Teaching 2 / 2 1:1 9 days Teacheractive 2 / 2 1:1 35 days | Advanced Resource Managers | 4 / 4 | 1:1 | 19 days |
| Premium Country Pubs 5 / 4 1 : 1 n/a Blue Grass Purple Cow Limited 7 / 3 2 : 1 n/a Boeing 7 / 3 2 : 1 37 days Countrywide Plc 3 / 3 1 : 1 4 days KPJ Group Limited 7 / 3 2 : 1 47 days Major Healthcare 8 / 3 3 : 1 56 days Pioneer Selection 17 / 3 6 : 1 n/a Bridgfords 2 / 2 1 : 1 16 days Dystlegh Grange 2 / 2 1 : 1 30 days Primark 4 / 2 2 : 1 n/a Prospero Teaching 2 / 2 1 : 1 9 days Teacheractive 2 / 2 1 : 1 35 days | Mitchells & Butlers | 6 / 4 | 2:1 | 58 days |
| Blue Grass Purple Cow Limited 7/3 2:1 n/a Boeing 7/3 2:1 37 days Countrywide Plc 3/3 1:1 4 days KPJ Group Limited 7/3 2:1 47 days Major Healthcare 8/3 3:1 56 days Pioneer Selection 17/3 6:1 n/a Bridgfords 2/2 1:1 16 days Dystlegh Grange 2/2 1:1 30 days Primark 4/2 2:1 n/a Prospero Teaching 2/2 1:1 9 days Teacheractive 2/2 1:1 35 days | NHS | 4 / 4 | 1:1 | 29 days |
| Boeing 7/3 2:1 37 days Countrywide Plc 3/3 1:1 4 days KPJ Group Limited 7/3 2:1 47 days Major Healthcare 8/3 3:1 56 days Pioneer Selection 17/3 6:1 n/a Bridgfords 2/2 1:1 16 days Dystlegh Grange 2/2 1:1 30 days Primark 4/2 2:1 n/a Prospero Teaching 2/2 1:1 9 days Teacheractive 2/2 1:1 35 days | Premium Country Pubs | 5 / 4 | 1:1 | n/a |
| Countrywide Plc 3/3 1:1 4 days KPJ Group Limited 7/3 2:1 47 days Major Healthcare 8/3 3:1 56 days Pioneer Selection 17/3 6:1 n/a Bridgfords 2/2 1:1 16 days Dystlegh Grange 2/2 1:1 30 days Primark 4/2 2:1 n/a Prospero Teaching 2/2 1:1 9 days Teacheractive 2/2 1:1 35 days | Blue Grass Purple Cow Limited | 7/3 | 2:1 | n/a |
| KPJ Group Limited 7/3 2:1 47 days Major Healthcare 8/3 3:1 56 days Pioneer Selection 17/3 6:1 n/a Bridgfords 2/2 1:1 16 days Dystlegh Grange 2/2 1:1 30 days Primark 4/2 2:1 n/a Prospero Teaching 2/2 1:1 9 days Teacheractive 2/2 1:1 35 days | Boeing | 7/3 | 2:1 | 37 days |
| Major Healthcare 8 / 3 3:1 56 days Pioneer Selection 17 / 3 6:1 n/a Bridgfords 2 / 2 1:1 16 days Dystlegh Grange 2 / 2 1:1 30 days Primark 4 / 2 2:1 n/a Prospero Teaching 2 / 2 1:1 9 days Teacheractive 2 / 2 1:1 35 days | Countrywide Plc | 3/3 | 1:1 | 4 days |
| Pioneer Selection 17/3 6:1 n/a Bridgfords 2/2 1:1 16 days Dystlegh Grange 2/2 1:1 30 days Primark 4/2 2:1 n/a Prospero Teaching 2/2 1:1 9 days Teacheractive 2/2 1:1 35 days | KPJ Group Limited | 7/3 | 2:1 | 47 days |
| Bridgfords 2/2 1:1 16 days Dystlegh Grange 2/2 1:1 30 days Primark 4/2 2:1 n/a Prospero Teaching 2/2 1:1 9 days Teacheractive 2/2 1:1 35 days | Major Healthcare | 8/3 | 3:1 | 56 days |
| Dystlegh Grange 2 / 2 1:1 30 days Primark 4 / 2 2:1 n/a Prospero Teaching 2 / 2 1:1 9 days Teacheractive 2 / 2 1:1 35 days | Pioneer Selection | 17 / 3 | 6:1 | n/a |
| Primark 4/2 2:1 n/a Prospero Teaching 2/2 1:1 9 days Teacheractive 2/2 1:1 35 days | Bridgfords | 2/2 | 1:1 | 16 days |
| Prospero Teaching 2 / 2 1:1 9 days Teacheractive 2 / 2 1:1 35 days | Dystlegh Grange | 2/2 | 1:1 | 30 days |
| Teacheractive 2 / 2 1:1 35 days | Primark | 4 / 2 | 2:1 | n/a |
| | Prospero Teaching | 2/2 | 1:1 | 9 days |
| The Cheshire Club 3 / 2 2:1 n/a | Teacheractive | 2/2 | 1:1 | 35 days |
| | The Cheshire Club | 3 / 2 | 2:1 | n/a |

| Uk Civil Service | 2/2 | 1:1 | 35 days |
|--|-------|-----|---------|
| Acs North | 1 / 1 | 1:1 | 46 days |
| Adecco | 2 / 1 | 2:1 | 19 days |
| Barclays | 1/1 | 1:1 | 14 days |
| Baxter International | 1 / 1 | 1:1 | n/a |
| Chalk | 1/1 | 1:1 | 35 days |
| Chalk.com Education | 1/1 | 1:1 | n/a |
| Connex Education | 1/1 | 1:1 | n/a |
| Cycle Space Bikes LTD | 1/1 | 1:1 | n/a |
| Disley Primary School | 1/1 | 1:1 | 60 days |
| Eden Brown | 1/1 | 1:1 | 44 days |
| Espn | 1/1 | 1:1 | n/a |
| Inglewood Residential Care Home Limited | 1/1 | 1:1 | n/a |
| Integra People | 3 / 1 | 3:1 | n/a |
| MHA | 1/1 | 1:1 | |
| MI5 | 1/1 | 1:1 | 60 days |
| Milk Education LTD | 2 / 1 | 2:1 | 60 days |
| Network Group | 1/1 | 1:1 | n/a |
| Northwood Recycling Limited | 2 / 1 | 2:1 | n/a |
| Parexel | 1 / 1 | 1:1 | n/a |
| Pertemps Network | 2 / 1 | 2:1 | n/a |
| Randstad | 2 / 1 | 2:1 | 20 days |
| Rtriibe LTD | 1/1 | 1:1 | n/a |
| Spectrum Clean | 1/1 | 1:1 | 48 days |
| | | | |

Top Posted Occupations

| Occupation | Total/Unique (Mar 2021 - Feb 2023) | Posting Intensity | Median Posting Duration |
|--|---------------------------------------|-------------------|-------------------------------|
| Care assistant | 268 / 64 | 4:1 | 34 days |
| Registered General Nurse (RGN) | 66 / 21 | 3:1 | 35 days |
| Chef | 36 / 19 | 2:1 | 36 days |
| Kitchen Staff | 23 / 10 | 2:1 | 9 days |
| Account Manager / Representative | 10 / 7 | 1:1 | 16 days |
| Teaching Assistant | 9 / 7 | 1:1 | 58 days |
| Office / Administrative Assistant | 19 / 7 | 3:1 | 22 days |
| Nursing Assistant / Healthcare Assistant | 13 / 6 | 2:1 | 35 days |
| Vocational Education Trainer / Tutor | 18 / 5 | 4:1 | n/a |
| Speech and Language Therapist | 12 / 5 | 2:1 | 37 days |
| Bartender | 6 / 5 | 1:1 | 33 days |
| General Manager | 15 / 4 | 4:1 | n/a |
| Nursing Home / Home Health Administrator | 10 / 4 | 3:1 | 21 days |
| Project Manager | 4 / 4 | 1:1 | 22 days |
| Mechanical Engineer | 4 / 4 | 1:1 | 32 days |
| Food Service Team Member | 4 / 4 | 1:1 | 17 days |
| Waiter / Waitress | 6 / 4 | 2:1 | 17 days |
| Engineering Manager | 6/3 | 2:1 | 18 days |
| Restaurant / Food Service Manager | 9 / 3 | 3:1 | n/a |
| UI / UX Designer | 5/3 | 2:1 | n/a |
| Special Education Needs (SEN) Teacher | 3/3 | 1:1 | 31 days |
| General cleaner | 4/3 | 1:1 | 18 days |
| Caregiver / Personal Care Aide | 4/3 | 1:1 | 30 days |
| Electrician | 8/3 | 3:1 | 47 days |
| Maintenance Technician | 11 / 3 | 4:1 | n/a |
| Sales Manager | 3 / 2 | 2:1 | n/a |
| | | | |

| Accountant | 3 / 2 | 2:1 | 60 days |
|--|--------|-----|---------|
| Web Developer | 3 / 2 | 2:1 | n/a |
| Electrical Engineer | 14 / 2 | 7:1 | n/a |
| Validation Engineer | 4/2 | 2:1 | n/a |
| Non-Destructive Testing Specialist | 2/2 | 1:1 | 19 days |
| Psychologist | 2/2 | 1:1 | 56 days |
| Admissions Officer | 2/2 | 1:1 | 9 days |
| Nursery nurses, assistants and playworkers | 3 / 2 | 2:1 | n/a |
| Tutor | 3 / 2 | 2:1 | 20 days |
| Fire Inspector / Investigator | 3 / 2 | 2:1 | 60 days |
| Restaurant / Food Service Supervisor | 2/2 | 1:1 | 30 days |
| Retail Store Manager / Supervisor | 2/2 | 1:1 | n/a |
| Sales Engineer | 2/2 | 1:1 | n/a |
| Bookkeeper / Accounting Clerk | 3 / 2 | 2:1 | n/a |
| Delivery Driver | 3 / 2 | 2:1 | n/a |
| Marketing Manager | 1/1 | 1:1 | 55 days |
| Chief Information Officer / Director of Information Technology | 1 / 1 | 1:1 | n/a |
| Nursing Manager / Supervisor | 4/1 | 4:1 | n/a |
| Recruiter | 2/1 | 2:1 | 19 days |
| Business Continuity Planner / Analyst | 1/1 | 1:1 | 60 days |
| Software Developer / Engineer | 1/1 | 1:1 | n/a |
| Computer Systems Engineer / Architect | 2/1 | 2:1 | 37 days |
| Database Administrator | 1/1 | 1:1 | 14 days |
| Data / Data Mining Analyst | 1/1 | 1:1 | n/a |

Top Posted Job Titles

| Care Assistants 108/21 5:1 46 days Night Assistants 61/18 3:1 26 days Chefs 32/15 2:1 38 days Domestic Assistants 43/13 3:1 24 days Registered Nurses 40/11 4:1 43 days Kitchen Assistants 23/10 2:1 9 days Day Care Assistants 21/7 3:1 36 days Personal Care Assistants 13/6 2:1 35 days Health Care Assistants 13/6 2:1 35 days Sales Negotiators 6/6 1:1 16 days Bar Staff 6/5 1:1 70 Speech Language Therapists 12/5 2:1 37 days Teaching Assistants 5/5 1:1 32 days Home Managers 10/4 3:1 32 days Mechanical Filters 4/4 1:1 32 days Registered General Nurses 9/4 2:1 35 days Walis Staff 6/4 2:1 | Job Title | Total/Unique (Mar 2021 - Feb 2023) | Posting Intensity | Median Posting Duration |
|--|---------------------------------|------------------------------------|-------------------|-------------------------------|
| Chefs 32/15 2:1 38 days Domestic Assistants 43/13 3:1 24 days Registered Nurses 40/11 4:1 43 days Kitchen Assistants 23/10 2:1 9 days Day Care Assistants 41/7 6:1 n/a Personal Care Assistants 21/7 3:1 36 days Health Care Assistants 13/6 2:1 35 days Sales Negotiators 6/6 1:1 33 days Sales Negotiators 6/6 1:1 33 days Deputy Managers 19/5 4:1 n/a Speech Language Therapists 12/5 2:1 37 days Teaching Assistants 5/5 1:1 32 days Home Managers 10/4 3:1 21 days Mechanical Fitters 4/4 1:1 32 days Registered General Nurses 9/4 2:1 35 days Walt Staff 6/4 2:1 17 days Adminstrators 9/3 3:1 < | Care Assistants | 108 / 21 | 5:1 | 46 days |
| Domestic Assistants 43 / 13 3:1 24 days Registered Nurses 40 / 11 4:1 43 days Kitchen Assistants 23 / 10 2:1 9 days Day Care Assistants 41 / 7 6:1 1 7/a Personal Care Assistants 21 / 7 3:1 36 days Health Care Assistants 13 / 6 2:1 35 days Sales Negotiators 6 / 6 1:1 16 days Bar Staff 6 / 5 1:1 33 days Deputy Managers 19 / 5 4:1 7/a Speech Language Therapists 12 / 5 2:1 37 days Teaching Assistants 5 / 5 1:1 58 days Home Managers 10 / 4 3:1 21 days Mechanical Fitters 4 / 4 1:1 32 days Registered General Nurses 9 / 4 2:1 35 days Wait Staff 6 / 4 2:1 17 days Administrators 9 / 3 3:1 18 days Maintenance Engineer | Night Assistants | 61 / 18 | 3:1 | 26 days |
| Registered Nurses 40 / 11 4:1 43 days Kitchen Assistants 23 / 10 2:1 9 days Day Care Assistants 41 / 7 6:1 n/a Personal Care Assistants 21 / 7 3:1 36 days Health Care Assistants 13 / 6 2:1 35 days Sales Negotiators 6 / 6 1:1 16 days Bar Staff 6 / 5 1:1 33 days Deputy Managers 19 / 5 4:1 n/a Speech Language Therapists 12 / 5 2:1 37 days Teaching Assistants 5 / 5 1:1 58 days Home Managers 10 / 4 3:1 21 days Mechanical Fitters 4 / 4 1:1 32 days Registered General Nurses 9 / 4 2:1 35 days Wait Staff 6 / 4 2:1 17 days Administrators 9 / 3 3:1 1 / 4 Electrical Engineering Managers 6 / 3 2:1 1 / 4 Maintenance Engineers 11 / 3 2:1 1 / 4 Muly UX Designers 5 | Chefs | 32 / 15 | 2:1 | 38 days |
| Kitchen Assistants 23/10 2:1 9 days Day Care Assistants 41/7 6:1 n/a Personal Care Assistants 21/7 3:1 36 days Health Care Assistants 13/6 2:1 35 days Sales Negotiators 6/6 1:1 16 days Bar Staff 6/5 1:1 33 days Deputy Managers 19/5 4:1 n/a Speech Language Therapists 12/5 2:1 37 days Teaching Assistants 5/5 1:1 58 days Home Managers 10/4 3:1 21 days Mechanical Fitters 4/4 1:1 32 days Registered General Nurses 9/4 2:1 35 days Administrators 9/3 3:1 1/4 days Administrators 9/3 3:1 n/a Electrical Engineering Managers 11/3 4:1 n/a Maintenance Engineers 11/3 4:1 n/a UI/UX Designers 5/3 2:1 n/a Welcome Coordinators 4/3 1:1 50 | Domestic Assistants | 43 / 13 | 3:1 | 24 days |
| Day Care Assistants 41/7 6:1 n/a Personal Care Assistants 21/7 3:1 36 days Health Care Assistants 13/6 2:1 35 days Sales Negotiators 6/6 1:1 16 days Bar Staff 6/5 1:1 33 days Deputy Managers 19/5 4:1 n/a Speech Language Therapists 12/5 2:1 37 days Teaching Assistants 5/5 1:1 58 days Home Managers 10/4 3:1 21 days Mechanical Fitters 4/4 1:1 32 days Registered General Nurses 9/4 2:1 35 days Administrators 9/3 3:1 17 days Administrators 9/3 3:1 1/4 18 days Maintenance Engineers 11/3 4:1 n/a UI/UX Designers 5/3 2:1 1/4 1/4 Welcome Coordinators 4/3 1:1 50 days 50 days Grie Pract | Registered Nurses | 40 / 11 | 4:1 | 43 days |
| Personal Care Assistants 21/7 3:1 36 days Health Care Assistants 13/6 2:1 35 days Sales Negotiators 6/6 1:1 16 days Bar Staff 6/5 1:1 33 days Deputy Managers 19/5 4:1 n/a Speech Language Therapists 12/5 2:1 37 days Teaching Assistants 5/5 1:1 58 days Home Managers 10/4 3:1 21 days Mechanical Fitters 4/4 1:1 32 days Registered General Nurses 9/4 2:1 35 days Wait Staff 6/4 2:1 17 days Administrators 9/3 3:1 n/a Electrical Engineering Managers 6/3 2:1 18 days Maintenance Engineers 11/3 4:1 n/a UI/UX Designers 5/3 2:1 n/a Welcome Coordinators 4/3 1:1 24 days Agile Delivery Managers 7/2 4:1 58 days | Kitchen Assistants | 23 / 10 | 2:1 | 9 days |
| Health Care Assistants 13 / 6 2:1 35 days Sales Negotiators 6 / 6 1:1 16 days Bar Staff 6 / 5 1:1 33 days Deputy Managers 19 / 5 4:1 n/a Speech Language Therapists 12 / 5 2:1 37 days Teaching Assistants 5 / 5 1:1 58 days Home Managers 10 / 4 3:1 21 days Mechanical Fitters 4 / 4 1:1 32 days Registered General Nurses 9 / 4 2:1 35 days Wait Staff 6 / 4 2:1 17 days Administrators 9 / 3 3:1 n/a Electrical Engineering Managers 6 / 3 2:1 18 days Maintenance Engineers 11 / 3 4:1 n/a Welcome Coordinators 4 / 3 1:1 24 days Agile Delivery Managers 7 / 2 4:1 50 days Care Practitioners 8 / 2 4:1 58 days | Day Care Assistants | 41 / 7 | 6:1 | n/a |
| Sales Negotiators 6 / 6 1:1 16 days Bar Staff 6 / 5 1:1 33 days Deputy Managers 19 / 5 4:1 n/a Speech Language Therapists 12 / 5 2:1 37 days Teaching Assistants 5 / 5 1:1 58 days Home Managers 10 / 4 3:1 21 days Mechanical Fitters 4 / 4 1:1 32 days Registered General Nurses 9 / 4 2:1 17 days Administrators 9 / 3 3:1 17 days Administrators 9 / 3 3:1 18 days Maintenance Engineering Managers 6 / 3 2:1 18 days UI/UX Designers 5 / 3 2:1 n/a Welcome Coordinators 4 / 3 1:1 24 days Agile Delivery Managers 7 / 2 4:1 50 days Care Practitioners 8 / 2 4:1 58 days | Personal Care Assistants | 21 / 7 | 3:1 | 36 days |
| Bar Staff 6 / 5 1:1 33 days Deputy Managers 19 / 5 4:1 n/a Speech Language Therapists 12 / 5 2:1 37 days Teaching Assistants 5 / 5 1:1 58 days Home Managers 10 / 4 3:1 21 days Mechanical Fitters 4 / 4 1:1 32 days Registered General Nurses 9 / 4 2:1 35 days Wait Staff 6 / 4 2:1 17 days Administrators 9 / 3 3:1 17 days Administrators 9 / 3 3:1 18 days Maintenance Engineering Managers 6 / 3 2:1 18 days UI/UX Designers 5 / 3 2:1 7 / 2 4:1 50 days Care Practitioners 8 / 2 4:1 58 days | Health Care Assistants | 13 / 6 | 2:1 | 35 days |
| Deputy Managers 19/5 4:1 n/a Speech Language Therapists 12/5 2:1 37 days Teaching Assistants 5/5 1:1 58 days Home Managers 10/4 3:1 21 days Mechanical Fitters 4/4 1:1 32 days Registered General Nurses 9/4 2:1 35 days Wait Staff 6/4 2:1 17 days Administrators 9/3 3:1 n/a Electrical Engineering Managers 6/3 2:1 18 days Maintenance Engineers 11/3 4:1 n/a UI/UX Designers 5/3 2:1 n/a Welcome Coordinators 4/3 1:1 24 days Agile Delivery Managers 7/2 4:1 50 days Care Practitioners 8/2 4:1 58 days | Sales Negotiators | 6/6 | 1:1 | 16 days |
| Speech Language Therapists 12 / 5 2 : 1 37 days Teaching Assistants 5 / 5 1 : 1 58 days Home Managers 10 / 4 3 : 1 21 days Mechanical Fitters 4 / 4 1 : 1 32 days Registered General Nurses 9 / 4 2 : 1 35 days Wait Staff 6 / 4 2 : 1 17 days Administrators 9 / 3 3 : 1 n/a Electrical Engineering Managers 6 / 3 2 : 1 18 days Maintenance Engineers 11 / 3 4 : 1 n/a UI/UX Designers 5 / 3 2 : 1 n/a Welcome Coordinators 4 / 3 1 : 1 24 days Agile Delivery Managers 7 / 2 4 : 1 50 days Care Practitioners 8 / 2 4 : 1 58 days | Bar Staff | 6/5 | 1:1 | 33 days |
| Teaching Assistants 5 / 5 1:1 58 days Home Managers 10 / 4 3:1 21 days Mechanical Fitters 4 / 4 1:1 32 days Registered General Nurses 9 / 4 2:1 35 days Wait Staff 6 / 4 2:1 17 days Administrators 9 / 3 3:1 n/a Electrical Engineering Managers 6 / 3 2:1 18 days Maintenance Engineers 11 / 3 4:1 n/a UI/UX Designers 5 / 3 2:1 n/a Welcome Coordinators 4 / 3 1:1 24 days Agile Delivery Managers 7 / 2 4:1 50 days Care Practitioners 8 / 2 4:1 58 days | Deputy Managers | 19 / 5 | 4:1 | n/a |
| Home Managers 10 / 4 3:1 21 days Mechanical Fitters 4 / 4 1:1 32 days Registered General Nurses 9 / 4 2:1 35 days Wait Staff 6 / 4 2:1 17 days Administrators 9 / 3 3:1 n/a Electrical Engineering Managers 6 / 3 2:1 18 days Maintenance Engineers 11 / 3 4:1 n/a UI/UX Designers 5 / 3 2:1 n/a Welcome Coordinators 4 / 3 1:1 24 days Agile Delivery Managers 7 / 2 4:1 50 days Care Practitioners 8 / 2 4:1 58 days | Speech Language Therapists | 12 / 5 | 2:1 | 37 days |
| Mechanical Fitters 4 / 4 1:1 32 days Registered General Nurses 9 / 4 2:1 35 days Wait Staff 6 / 4 2:1 17 days Administrators 9 / 3 3:1 n/a Electrical Engineering Managers 6 / 3 2:1 18 days Maintenance Engineers 11 / 3 4:1 n/a UI/UX Designers 5 / 3 2:1 n/a Welcome Coordinators 4 / 3 1:1 24 days Agile Delivery Managers 7 / 2 4:1 50 days Care Practitioners 8 / 2 4:1 58 days | Teaching Assistants | 5 / 5 | 1:1 | 58 days |
| Registered General Nurses 9 / 4 2:1 35 days Wait Staff 6 / 4 2:1 17 days Administrators 9 / 3 3:1 n/a Electrical Engineering Managers 6 / 3 2:1 18 days Maintenance Engineers 11 / 3 4:1 n/a UI/UX Designers 5 / 3 2:1 n/a Welcome Coordinators 4 / 3 1:1 24 days Agile Delivery Managers 7 / 2 4:1 50 days Care Practitioners 8 / 2 4:1 58 days | Home Managers | 10 / 4 | 3:1 | 21 days |
| Wait Staff 6 / 4 2:1 17 days Administrators 9 / 3 3:1 n/a Electrical Engineering Managers 6 / 3 2:1 18 days Maintenance Engineers 11 / 3 4:1 n/a UI/UX Designers 5 / 3 2:1 n/a Welcome Coordinators 4 / 3 1:1 24 days Agile Delivery Managers 7 / 2 4:1 50 days Care Practitioners 8 / 2 4:1 58 days | Mechanical Fitters | 4 / 4 | 1:1 | 32 days |
| Administrators 9/3 3:1 n/a Electrical Engineering Managers 6/3 2:1 18 days Maintenance Engineers 11/3 4:1 n/a UI/UX Designers 5/3 2:1 n/a Welcome Coordinators 4/3 1:1 24 days Agile Delivery Managers 7/2 4:1 50 days Care Practitioners 8/2 4:1 58 days | Registered General Nurses | 9 / 4 | 2:1 | 35 days |
| Electrical Engineering Managers 6/3 2:1 18 days Maintenance Engineers 11/3 4:1 n/a UI/UX Designers 5/3 2:1 n/a Welcome Coordinators 4/3 1:1 24 days Agile Delivery Managers 7/2 4:1 50 days Care Practitioners 8/2 4:1 58 days | Wait Staff | 6 / 4 | 2:1 | 17 days |
| Maintenance Engineers 11/3 4:1 | Administrators | 9/3 | 3:1 | n/a |
| UI/UX Designers 5/3 2:1 n/a Welcome Coordinators 4/3 1:1 24 days Agile Delivery Managers 7/2 4:1 50 days Care Practitioners 8/2 4:1 | Electrical Engineering Managers | 6/3 | 2:1 | 18 days |
| Welcome Coordinators 4/3 1:1 24 days Agile Delivery Managers 7/2 4:1 50 days Care Practitioners 8/2 4:1 58 days | Maintenance Engineers | 11/3 | 4:1 | n/a |
| Agile Delivery Managers 7 / 2 4 : 1 50 days Care Practitioners 8 / 2 4 : 1 58 days | UI/UX Designers | 5/3 | 2:1 | n/a |
| Care Practitioners 8 / 2 4 : 1 58 days | Welcome Coordinators | 4/3 | 1:1 | 24 days |
| <u> </u> | Agile Delivery Managers | 7 / 2 | 4:1 | 50 days |
| Clinical Psychologists 2 / 2 1:1 56 days | Care Practitioners | 8 / 2 | 4:1 | 58 days |
| | Clinical Psychologists | 2/2 | 1:1 | 56 days |

| Community Volunteers | 3 / 2 | 2:1 | 17 days |
|----------------------------------|--------|-----|---------|
| Customer Service Team Members | 2/2 | 1:1 | 17 days |
| Electrical Engineers | 14 / 2 | 7:1 | n/a |
| Electrical Maintenance Engineers | 6/2 | 3:1 | 47 days |
| Food and Beverage Leaders | 2/2 | 1:1 | 20 days |
| Food and Beverage Team Members | 2/2 | 1:1 | 21 days |
| Night Managers | 3 / 2 | 2:1 | 30 days |
| Personal Chefs | 2/2 | 1:1 | n/a |
| Practice Nurses | 2/2 | 1:1 | 29 days |
| SEN Teachers | 2/2 | 1:1 | 31 days |
| SEN Teaching Assistants | 4/2 | 2:1 | 60 days |
| School Administrators | 2/2 | 1:1 | 9 days |
| Store Stockers | 2/2 | 1:1 | n/a |
| Verification Engineers | 2/2 | 1:1 | 19 days |
| .NET Azure Developers | 4/1 | 4:1 | n/a |
| AWS Engineers | 1/1 | 1:1 | n/a |
| Accountant Specialists | 1/1 | 1:1 | 60 days |
| Accountants | 2/1 | 2:1 | n/a |
| Activities Coordinators | 4/1 | 4:1 | n/a |
| Assistant Managers | 1/1 | 1:1 | 24 days |
| Backstage Managers | 1/1 | 1:1 | 23 days |
| Bicycle Technicians | 1/1 | 1:1 | n/a |
| Business Analysts | 2/1 | 2:1 | n/a |
| Business Services Coordinators | 1/1 | 1:1 | 13 days |

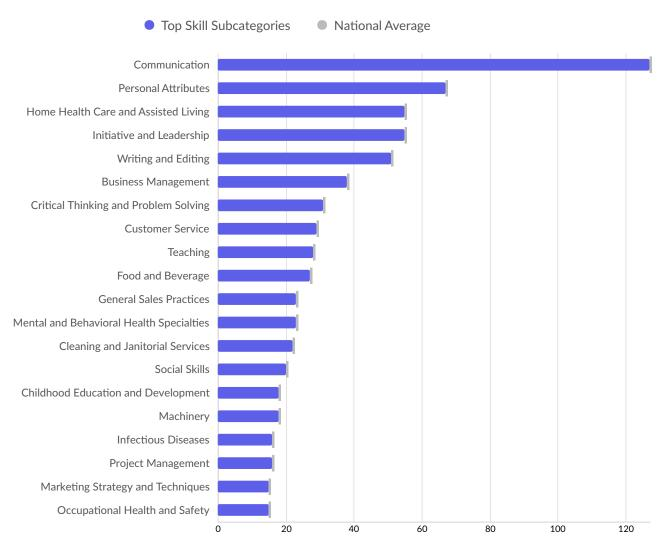
Top Industries

| | Total/Unique (Mar 2021 - Feb 2023) | Posting Intensity | Median Posting Duration |
|---|---------------------------------------|-------------------|----------------------------|
| Residential Care Activities | 396 / 107 | 4:1 | 36 days |
| Employment Activities | 61 / 31 | 2:1 | 35 days |
| Activities of Membership Organisations | 28 / 22 | 1:1 | 17 days |
| Education | 35 / 15 | 2:1 | 36 days |
| Human Health Activities | 27 / 13 | 2:1 | 33 days |
| Wholesale Trade, Except of Motor Vehicles and Motorcycles | 16 / 11 | 1:1 | 18 days |
| Office Administrative, Office Support and Other Business Support Activities | 17 / 11 | 2:1 | 30 days |
| Retail Trade, Except of Motor Vehicles and Motorcycles | 10 / 8 | 1:1 | 60 days |
| Food and Beverage Service Activities | 11 / 8 | 1:1 | 58 days |
| Real Estate Activities | 5 / 5 | 1:1 | 16 days |
| Manufacture of Other Transport Equipment | 7/3 | 2:1 | 37 days |
| Public Administration and Defence; Compulsory Social Security | 3/3 | 1:1 | 35 days |
| Social Work Activities Without Accommodation | 7/3 | 2:1 | n/a |
| Other Manufacturing | 1/1 | 1:1 | n/a |
| Waste Collection, Treatment and Disposal Activities; Materials Recovery | 2/1 | 2:1 | n/a |
| Specialised Construction Activities | 1/1 | 1:1 | n/a |
| Financial Service Activities, Except Insurance and Pension Funding | 1/1 | 1:1 | 14 days |
| Services to Buildings and Landscape Activities | 1/1 | 1:1 | 48 days |
| Other Personal Service Activities | 1/1 | 1:1 | n/a |

Top Posting Sources

| Website | Postings on Website (Mar 2021 - Feb 2023) |
|--------------------------|---|
| reed.co.uk | 108 |
| dwp.gov.uk | 81 |
| cv-library.co.uk | 26 |
| indeed.com | 26 |
| simplyhired.co.uk | 23 |
| careerbuilder.co.uk | 22 |
| jobs4network.co.uk | 21 |
| starjobsearch.co.uk | 20 |
| careerjet.co.uk | 15 |
| jobrapido.com | 12 |
| britishjobs.co.uk | 7 |
| engineeringjobs.co.uk | 7 |
| theguardian.com | 6 |
| independent.co.uk | 5 |
| mbcareersandjobs.com | 5 |
| jobs.nhs.uk | 4 |
| constructionjobs.co.uk | 3 |
| countrywidecareers.co.uk | 3 |
| joblift.co.uk | 3 |
| jobmedic.co.uk | 3 |
| pioneer-selection.co.uk | 3 |
| gumtree.com | 2 |
| jobisjob.co.uk | 2 |
| jobserve.com | 2 |
| yourfoodjob.com | 2 |
| carehome.co.uk | 1 |
| indeed.co.uk | 1 |
| | |

| leisurejobs.com | 1 |
|------------------|---|
| lgjobs.com | 1 |
| monster.co.uk | 1 |
| searchukjobs.com | 1 |
| senploy.co.uk | 1 |

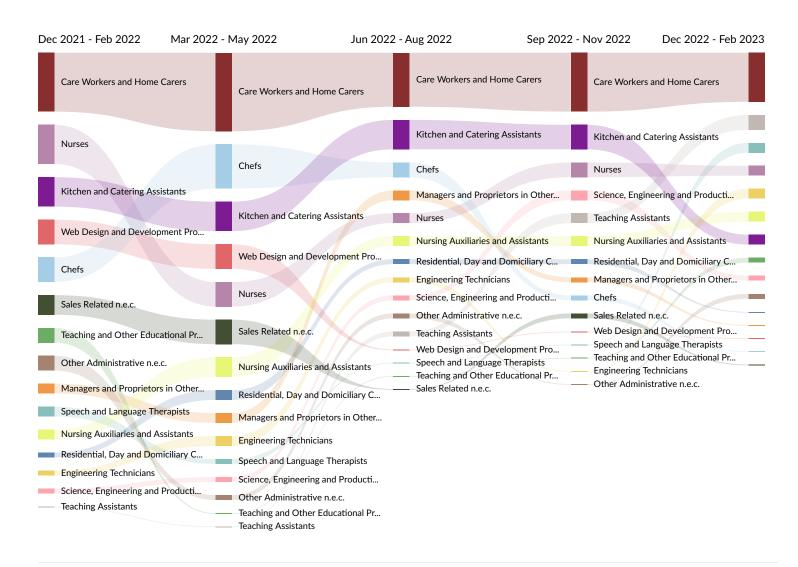


| Top Skill Subcategories | Unique Postings | National Average |
|--|-----------------|------------------|
| Communication | 127 | 127 |
| Personal Attributes | 67 | 67 |
| Home Health Care and Assisted Living | 55 | 55 |
| Initiative and Leadership | 55 | 55 |
| Writing and Editing | 51 | 51 |
| Business Management | 38 | 38 |
| Critical Thinking and Problem Solving | 31 | 31 |
| Customer Service | 29 | 29 |
| Teaching | 28 | 28 |
| Food and Beverage | 27 | 27 |
| General Sales Practices | 23 | 23 |
| Mental and Behavioral Health Specialties | 23 | 23 |
| Cleaning and Janitorial Services | 22 | 22 |
| | | |

| Social Skills | 20 | 20 |
|-------------------------------------|----|----|
| Childhood Education and Development | 18 | 18 |
| Machinery | 18 | 18 |
| Infectious Diseases | 16 | 16 |
| Project Management | 16 | 16 |
| Marketing Strategy and Techniques | 15 | 15 |
| Occupational Health and Safety | 15 | 15 |

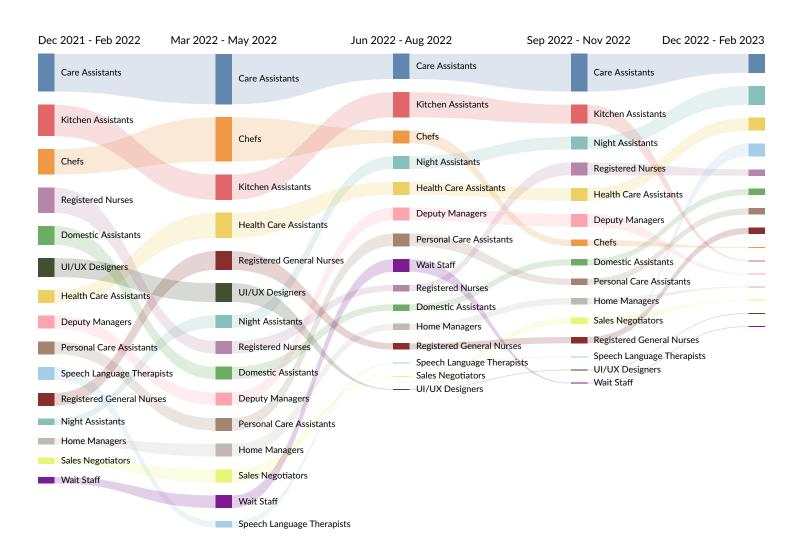
Occupation Trends in Job Postings by Quarter

The chart below captures the postings trend for the top 15 occupations posted for based on your filters.



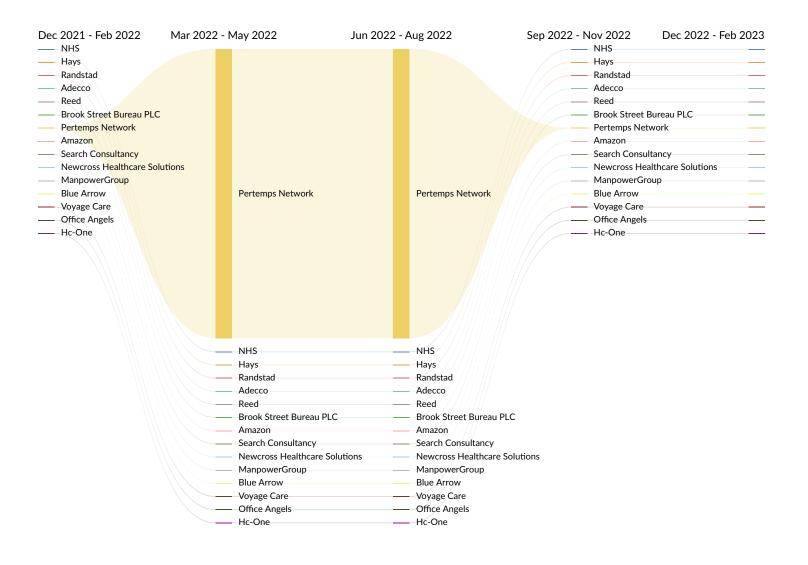
Job Title Trends in Job Postings by Quarter

The chart below captures the postings trend for the top 15 job titles posted for based on your filters.



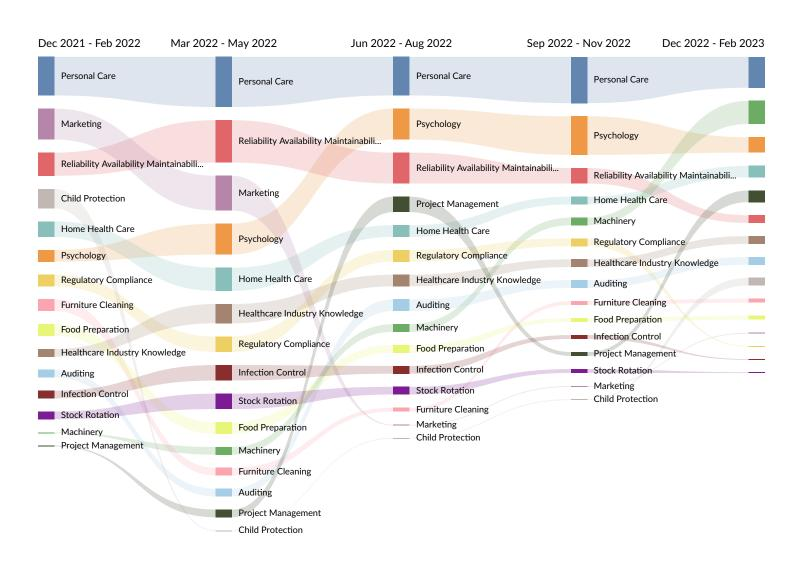
Company Trends in Job Postings by Quarter

The chart below captures the postings trend for the top 15 companies posted for based on your filters.



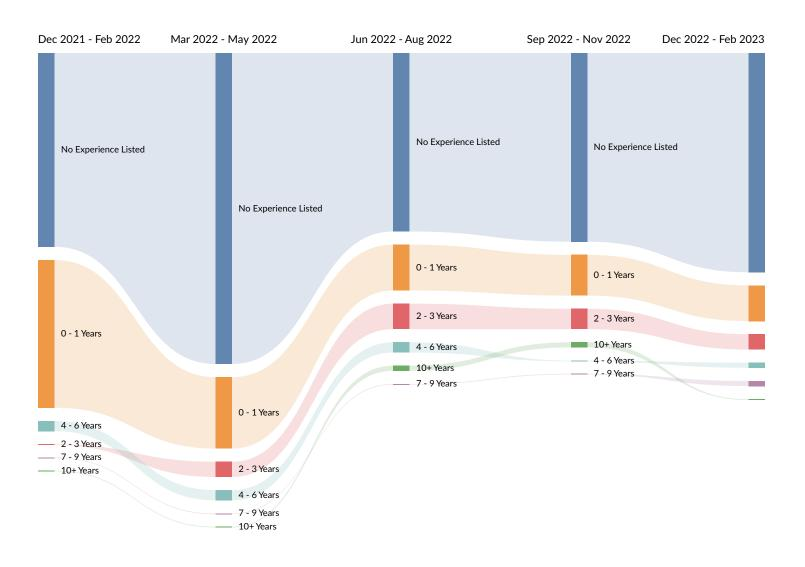
Skill Trends in Job Postings by Quarter

The chart below captures the postings trend for the top 15 skills posted for based on your filters.



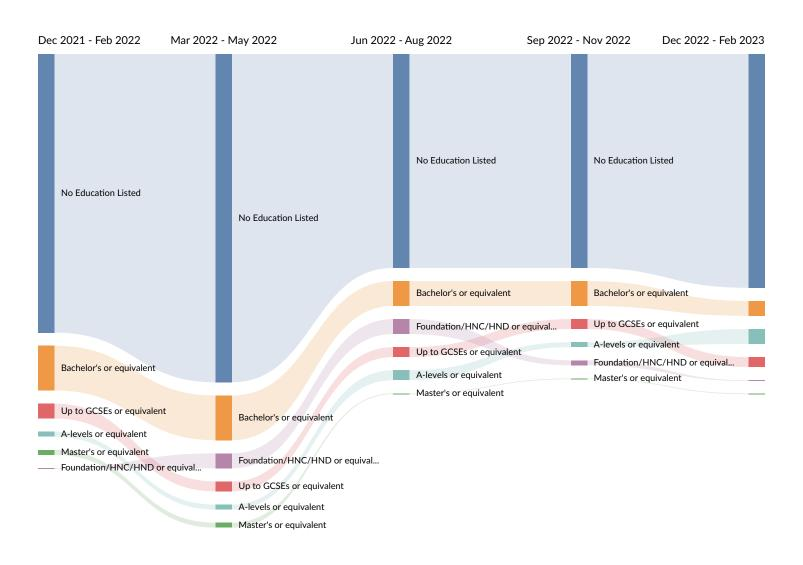
Minimum Experience Requirement Trends in Job Postings by Quarter

The chart below captures the trend for the experience requirements by quarter shown in postings in your region based on your filters.



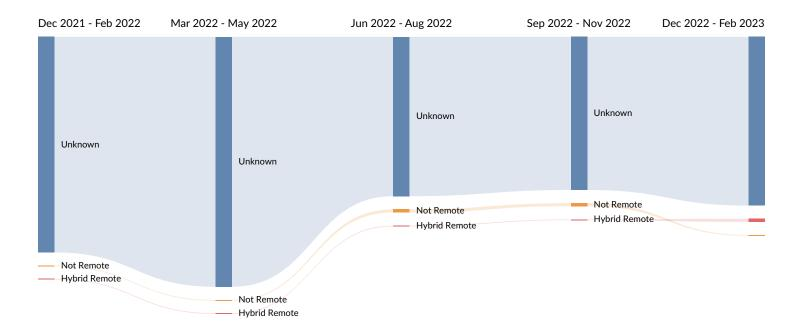
Educational Requirement Trends in Job Postings by Quarter

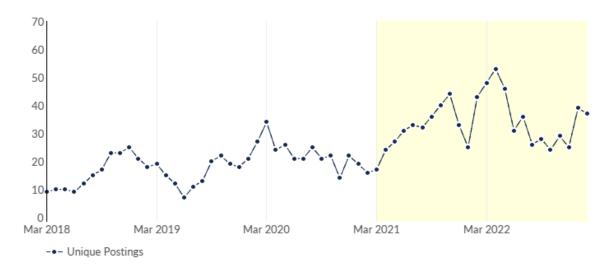
The chart below captures the quarterly trend for the educational requirements shown in postings in your region based on your filters.



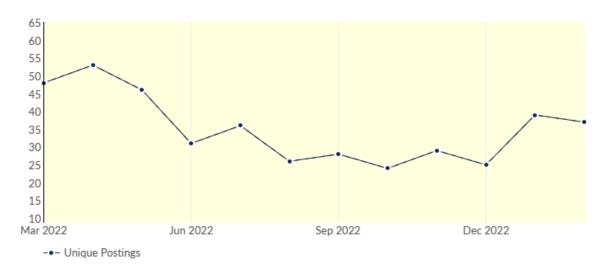
Remote Trends in Job Postings by Quarter

The chart below captures the remote posting trends based on your filters.



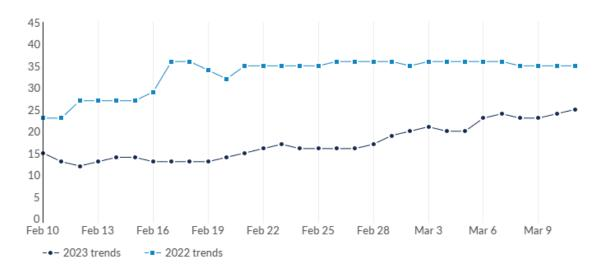


| Month | Unique Postings | Posting Intensity |
|----------|-----------------|-------------------|
| Feb 2023 | 37 | 2:1 |
| Jan 2023 | 39 | 2:1 |
| Dec 2022 | 25 | 2:1 |
| Nov 2022 | 29 | 3:1 |
| Oct 2022 | 24 | 3:1 |
| Sep 2022 | 28 | 3:1 |
| Aug 2022 | 26 | 3:1 |
| Jul 2022 | 36 | 3:1 |
| Jun 2022 | 31 | 3:1 |
| May 2022 | 46 | 3:1 |
| Apr 2022 | 53 | 3:1 |
| Mar 2022 | 48 | 3:1 |



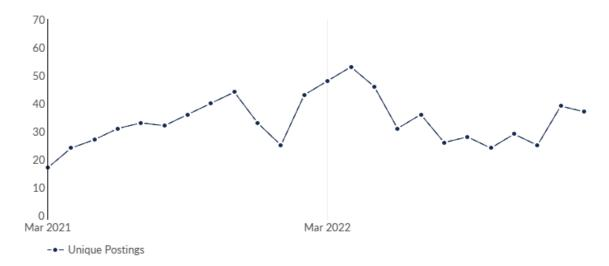
| Month | Unique Postings | Posting Intensity |
|----------|-----------------|-------------------|
| Feb 2023 | 37 | 2:1 |
| Jan 2023 | 39 | 2:1 |
| Dec 2022 | 25 | 2:1 |
| Nov 2022 | 29 | 3:1 |
| Oct 2022 | 24 | 3:1 |
| Sep 2022 | 28 | 3:1 |
| Aug 2022 | 26 | 3:1 |
| Jul 2022 | 36 | 3:1 |
| Jun 2022 | 31 | 3:1 |
| May 2022 | 46 | 3:1 |
| Apr 2022 | 53 | 3:1 |
| Mar 2022 | 48 | 3:1 |

This view displays the most recent 30 days of job postings activity to show near-term trends. It does not reflect your timeframe.



| Day | Unique Postings | Last Year's Unique Postings | % Change |
|-------------------|-----------------|-----------------------------|----------|
| February 10, 2023 | 15 | 23 | -34.8% |
| February 11, 2023 | 13 | 23 | -43.5% |
| February 12, 2023 | 12 | 27 | -55.6% |
| February 13, 2023 | 13 | 27 | -51.9% |
| February 14, 2023 | 14 | 27 | -48.1% |
| February 15, 2023 | 14 | 27 | -48.1% |
| February 16, 2023 | 13 | 29 | -55.2% |
| February 17, 2023 | 13 | 36 | -63.9% |
| February 18, 2023 | 13 | 36 | -63.9% |
| February 19, 2023 | 13 | 34 | -61.8% |
| February 20, 2023 | 14 | 32 | -56.3% |
| February 21, 2023 | 15 | 35 | -57.1% |
| February 22, 2023 | 16 | 35 | -54.3% |
| February 23, 2023 | 17 | 35 | -51.4% |
| February 24, 2023 | 16 | 35 | -54.3% |
| February 25, 2023 | 16 | 35 | -54.3% |
| February 26, 2023 | 16 | 36 | -55.6% |
| February 27, 2023 | 16 | 36 | -55.6% |

| February 28, 2023 | 17 | 36 | -52.8% |
|-------------------|----|----|--------|
| March 1, 2023 | 19 | 36 | -47.2% |
| March 2, 2023 | 20 | 35 | -42.9% |
| March 3, 2023 | 21 | 36 | -41.7% |
| March 4, 2023 | 20 | 36 | -44.4% |
| March 5, 2023 | 20 | 36 | -44.4% |
| March 6, 2023 | 23 | 36 | -36.1% |
| March 7, 2023 | 24 | 36 | -33.3% |
| March 8, 2023 | 23 | 35 | -34.3% |
| March 9, 2023 | 23 | 35 | -34.3% |
| March 10, 2023 | 24 | 35 | -31.4% |
| March 11, 2023 | 25 | 35 | -28.6% |
| | | | |



| Month | Unique Postings | Posting Intensity |
|----------|-----------------|-------------------|
| Feb 2023 | 37 | 2:1 |
| Jan 2023 | 39 | 2:1 |
| Dec 2022 | 25 | 2:1 |
| Nov 2022 | 29 | 3:1 |
| Oct 2022 | 24 | 3:1 |
| Sep 2022 | 28 | 3:1 |
| Aug 2022 | 26 | 3:1 |
| Jul 2022 | 36 | 3:1 |
| Jun 2022 | 31 | 3:1 |
| May 2022 | 46 | 3:1 |
| Apr 2022 | 53 | 3:1 |
| Mar 2022 | 48 | 3:1 |

Appendix A - Data Sources and Calculations

Lightcast Job Postings

Job postings are collected from various sources and processed/enriched to provide information such as standardized company name, occupation, skills, and geography.